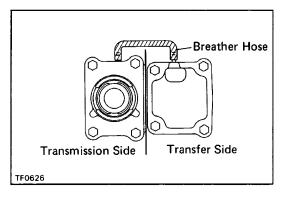
REMOVAL OF TRANSFER

1. REMOVE TRANSFER WITH TRANSMISSION

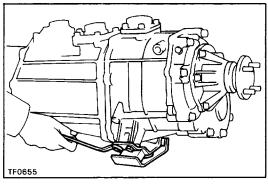
MT - See pages MT-14 to 25

AT - See pages AT-210 and 211

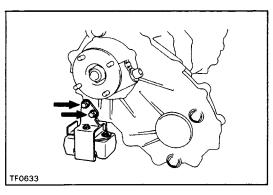


2. (22R-E1G58, A340F) REMOVE BREATHER HOSE

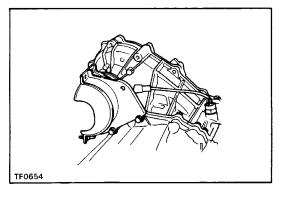
Disconnect the breather hose from transfer upper cover and transmission control retainer.



3. REMOVE ENGINE REAR MOUNTING



4. (Regular Cab w/ VF1A Type Transfer) REMOVE DYNAMIC DAMPER



5. REMOVE PROPELLER SHAFT UPPER DUST COVER AND TRANSFER FROM TRANSMISSION

- (a) Remove the dust cover bolt from the bracket.
- (b) Remove the transfer adaptor rear mounting bolts.
- (c) Pull the transfer straight up and remove it from the transmission.

HINT: Take care not to damage the adaptor rear oil seal with the transfer input gear spline.